## View Vehicles Report, WIM #026

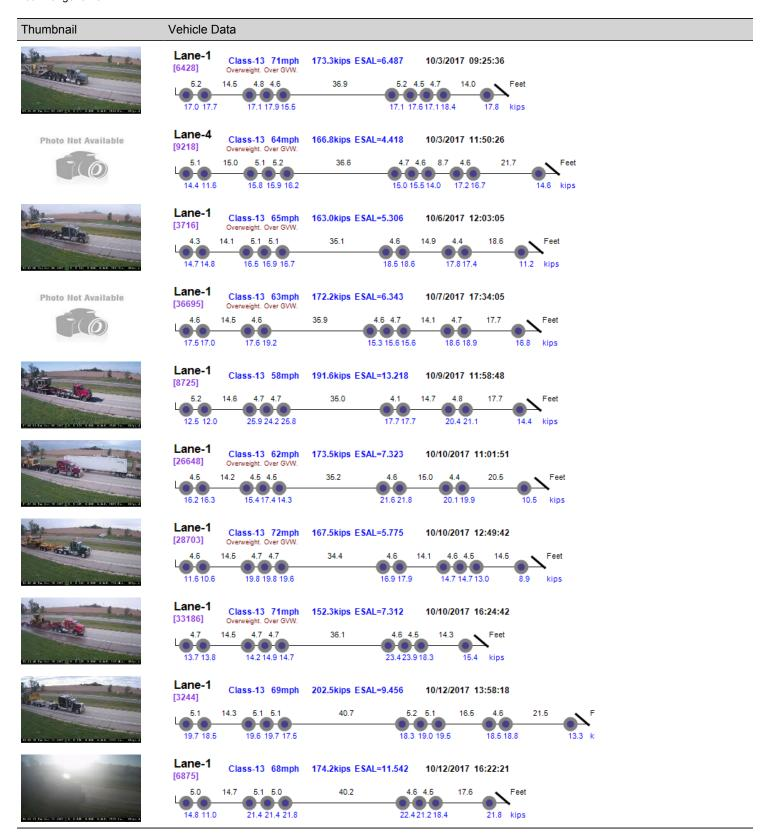
Dates: 10/01/2017 - 10/31/2017

Classes: 4-14

GVW Above: 150 kips; GVW Below: 500 kips; Steer Above: 5 kips; Speed Above: 25 mph

Hour Range: 0-23

Minnesota Department of Transportation Office of Transportation System Management Generated by BullReporter



## Thumbnail

## Vehicle Data





Photo Not Available



Photo Not Available



Photo Not Available

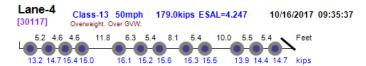










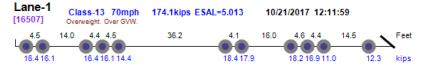


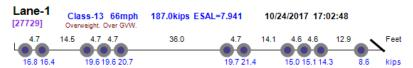




















## Thumbnail Vehicle Data Lane-1 Class-13 65mph 155.5kips ESAL=6.188 10/28/2017 08:55:52 [35844] 12.2 5.0 5.2 41.3 4.6 14.4 5.2 18.3 Feet 18.8 18.4 17.6 19.7 11.9 kips 17.8 16.5 17.4 17.4 Lane-4 [61103] Class-13 66mph Overweight. Over GVW. 163.7kips ESAL=3.205 10/29/2017 13:29:36 4.6 4.7 11.4 4.6 4.5 14.2 4.7 4.7 34.3 14.5 14.6 14.0 15.2 16.2 13.5 14.5 14.0 11.8 12.0 10.5 13.0 kips Lane-1 Class-13 65mph 151.5kips ESAL=8.270 10/30/2017 11:57:04 [18322] Overweight. Over GVW. 4.6 4.7 15.5 Feet 15.0 4.7 4.8 34.7 19.521.220.1 17.0 kips Lane-4 Class-13 63mph Overweight. Over GVW. 152.4kips ESAL=4.101 10/30/2017 12:00:21 4.5 14.3 4.7 4.6 33.4 5.2 4.5 4.6 13.9 Feet 16.1 16.8 16.5 15.4 17.7 kips 14.2 14.0 14.4 15.1 12.1 Lane-1 Class-13 65mph Overweight. Over GVW. 156.2kips ESAL=9.115 10/30/2017 14:07:59 15.0 4.7 4.7 4.4 4.3 12.3 Feet ---11.6 23.3 26.0 13.6 14.2 kips 21.6 22.1 23.9 Lane-1 Class-13 74mph 150.2kips ESAL=8.791 10/30/2017 17:39:47 [25423] Overweight. Over GVW. 15.0 \_ 4.6 \_ 4.7 \_ 4.6 4.4 12.1 Feet 19.1 20.8 21.6 22.3 23.3 16.2 14.7 kips Lane-1 Class-13 70mph 179.8kips ESAL=4.824 10/31/2017 11:12:01 [34859] Overweight. Over GVW. 4.6 4.7 10.5 4.7 5.1 13.1 4.7 15.6 16.4 16.0

16.1 17.5

16.9 16.2 10.9 15.0 14.9 13.2 11.1 kips