View Vehicles Report, WIM #029

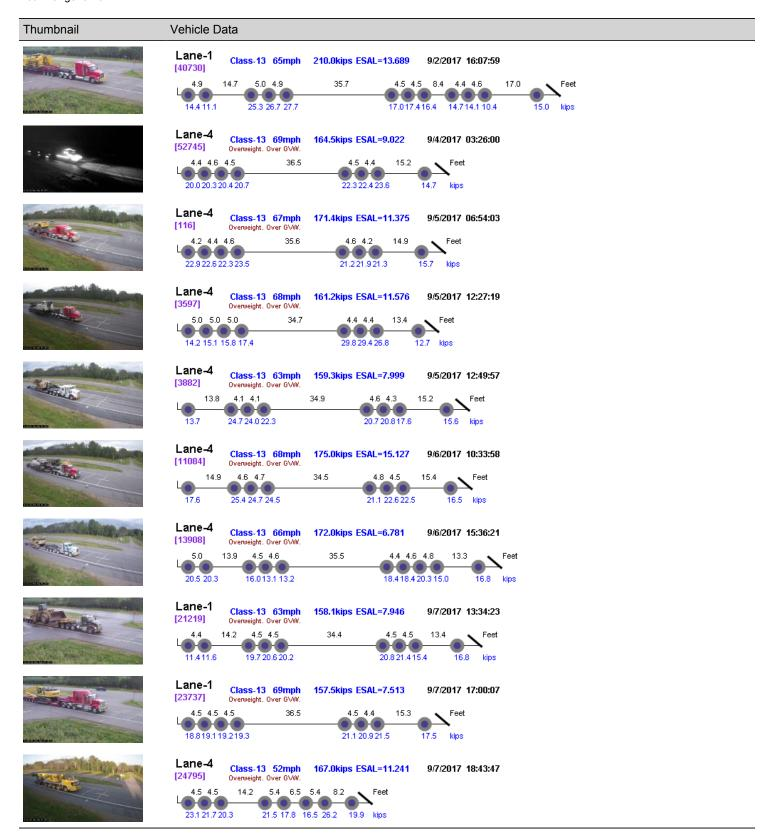
Dates: 9/1/2017 - 9/30/2017

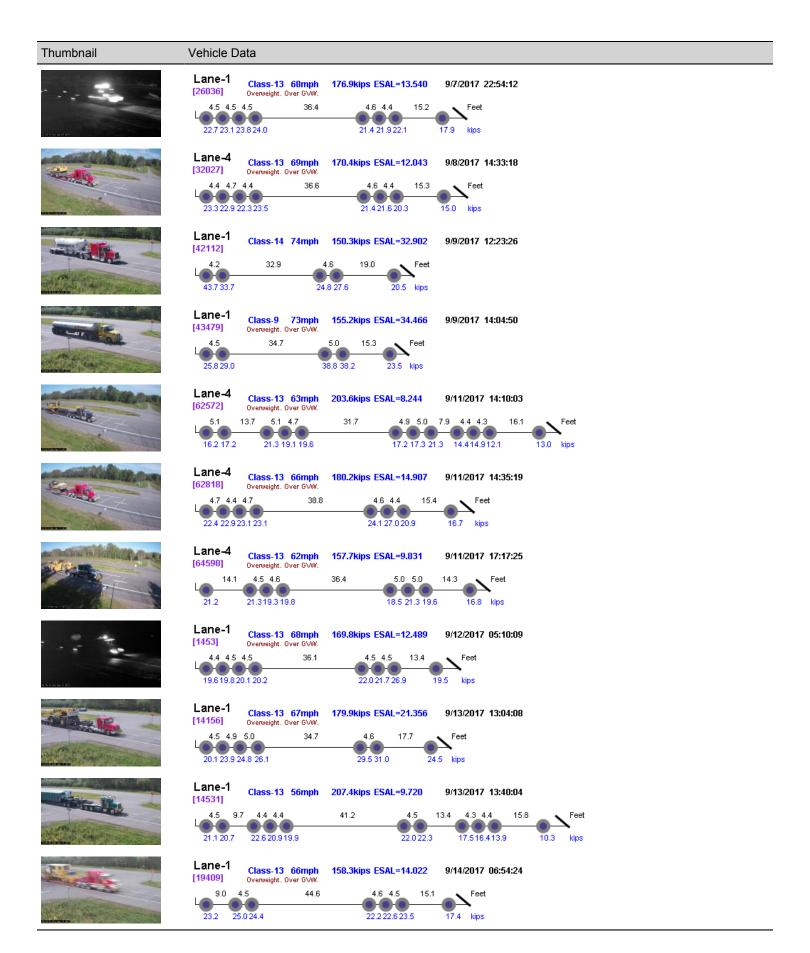
Classes: 4-14


GVW Above: 150 kips; GVW Below: 500 kips; Steer Above: 5 kips; Speed Above: 25 mph

Hour Range: 0-23

Minnesota Department of Transportation Office of Transportation System Management Generated by BullReporter







Thumbnail Vehicle Data Lane-4 Class-13 63mph 153.2kips ESAL=6.850 9/22/2017 17:12:45 Photo Not Available [38245] Overweight, Over GVW 4.7 4.2 15.6 4.7 4.4 4.7 36.6 18.7 18.316.218.3 24.3 22.917.1 Lane-1 Class-13 57mph 222.3kips ESAL=15.929 9/23/2017 15:38:36 [47609] 4.8 14.5 5.0 5.0 4.4 4.5 8.6 4.6 4.5 35.5 17.3 14.2 26.1 26.6 31.2 16.916.917.4 12.512.720.6 Lane-1 Class-13 52mph 158.0kips ESAL=6.438 9/25/2017 11:33:03 [63548] Overweight, Over GVW. 5.1 4.5 4.4 13.2 5.4 8.7 5.3 8.8 Feet 15.1 15.315.515.1 20.2 20.3 20.1 16.8 19.5 kips Lane-4 Class-13 65mph 171.2kips ESAL=14.077 9/26/2017 06:56:50 Overweight, Over GVW. 14.7 4.5 4.7 33.7 4.6 4.6 20.9 19.1 22.1 21.6 14.1 kips 24.4 24.6 24.4 Lane-1 [4998] Class-13 64mph Overweight. Over 6VW. 162.0kips ESAL=8.450 9/26/2017 08:39:32 4.6 4.3 15.2 4.5 4.5 4.5 36.5 25.0 25.5 16.5 18.4 kips 18.318.719.520.2

