View Vehicles Report, WIM #026

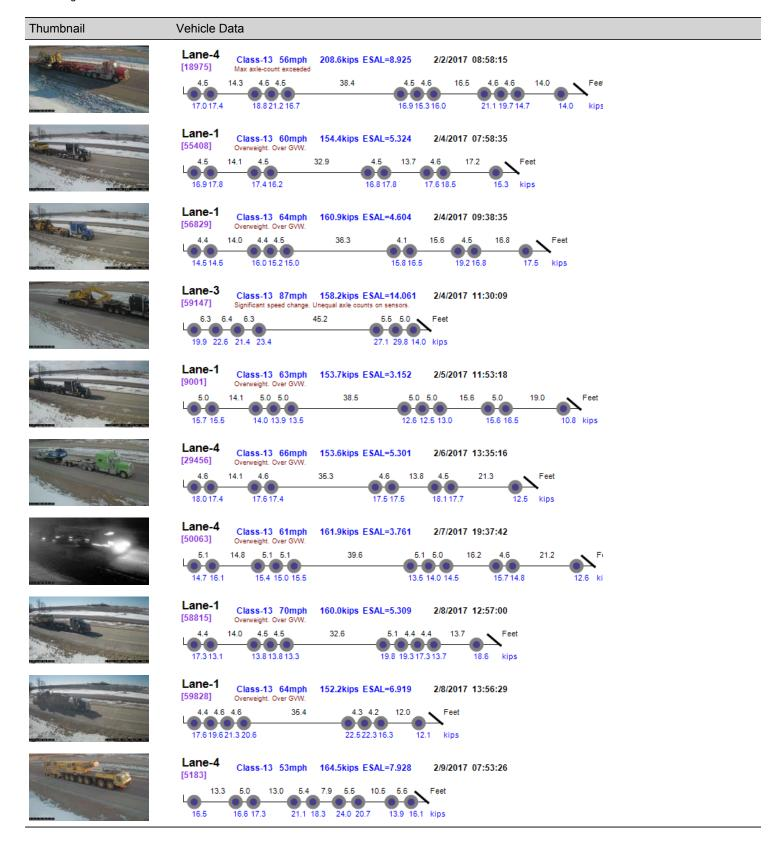
Dates: 2/1/2017 - 2/28/2017

Classes: 4-14

GVW Above: 150 kips; GVW Below: 500 kips; Steer Above: 5 kips; Speed Above: 25 mph

Hour Range: 0-23


Minnesota Department of Transportation Office of Transportation System Management Generated by BullReporter
















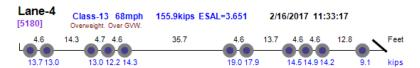

































Thumbnail Vehicle Data Lane-4 Class-13 58mph 181.8kips ESAL=7.973 2/18/2017 17:25:10 Photo Not Available [58700] 5.1 5.1 14.4 4.6 4.7 17.2 5.2 15.4 5.0 5.1 34.8 5.2 10.7 21.2 22.4 25.1 12.7 13.8 13.3 14.4 14.5 15.5 12.9 kips Lane-4 Class-13 97mph 266.7kips ESAL=105.588 2/20/2017 06:49:23 [21699] Significant speed change. Unequal axle counts on sensors. 2/20/2017 06:49:23 7.6 8.1 34.0 10.6 14.3 19.0 26.0 32.4 37.1 36.8 31.7 45.8 37.9 kips Lane-4 Class-13 69mph 149.5kips ESAL=2.205 2/23/2017 09:31:34 [14021] Max axle-count exceeded 41.3 5.1 5.1 15.5 4.6 4.6 13.2 Fee 5.1 14.7 5.0 5.1 11.6 11.2 12.2 14.8 15.2 10.0 12.5 kip: Lane-1 Class-13 63mph Max axle-count exceeded 163.7kips ESAL=2.937 2/23/2017 09:34:25 14.2 4.6 4.5 34.8 4.6 4.6 4.5 14.0 4.3 4.6 13.8 Feet 12.4 13.9 14.2 16.3 15.2 7.8 12.9 kips 10.6 15.1 14.7 16.6 14.3 Lane-3 Class-13 70mph Overweight. Over GVW. 168.5kips ESAL=5.977 2/27/2017 07:50:28 14.2 4.6 4.6 33.2 5.1 4.5 4.5 13.8 Feet ----16.7 14.6 15.8 16.1 16.8 19.5 16.5 17.2 16.2 19.0 kips



