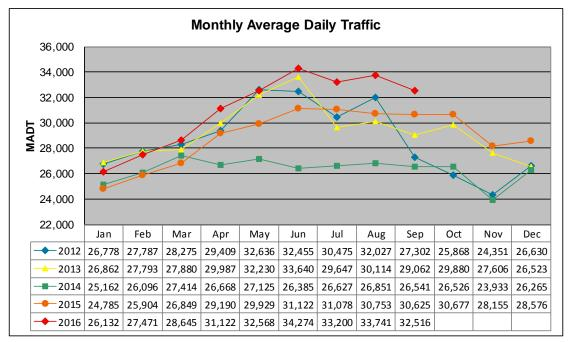
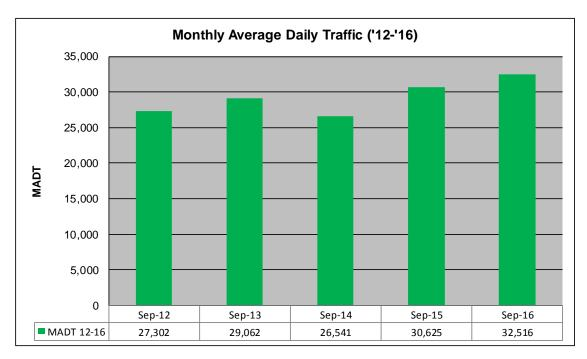
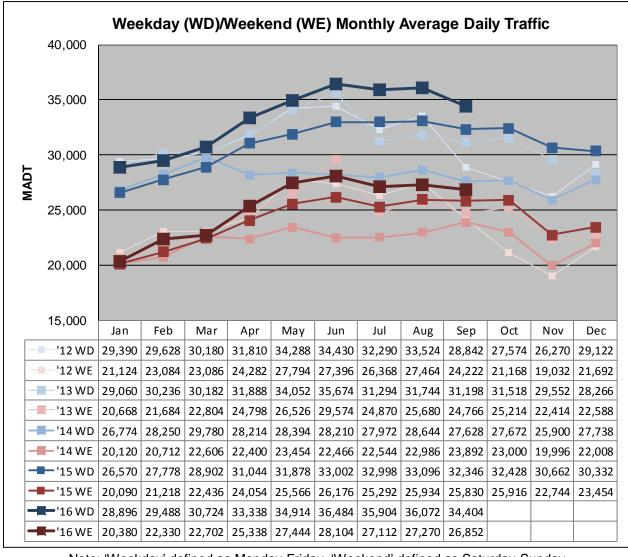
MONTHLY REPORT, STATION NO. 384 (ATR) SEPTEMBER 2016

Station Measurement: VOLUME/SPEED/CLASS			
Route: TH 36	Route Direction: E/W		Lanes: 4
County: Washington		Closest City: Stillwater	
Functional Class: Urban Other Principal Arterial			
Location: W OF WASHINGTON AVE IN STILLWATER			
Ref Post: 201+00.824	True Mile: 18.153		Sequence No. 9873
Volume: 975,485		MADT: 32,516	
Weekday (M-F) MADT: 34,404		Weekend (Sa-Su) MADT: 26,852	



Note: Decrease in traffic September to December 2012, April to November 2014, and May 2015 due to construction on TH 36





Note: 'Weekday' defined as Monday-Friday, 'Weekend' defined as Saturday-Sunday

