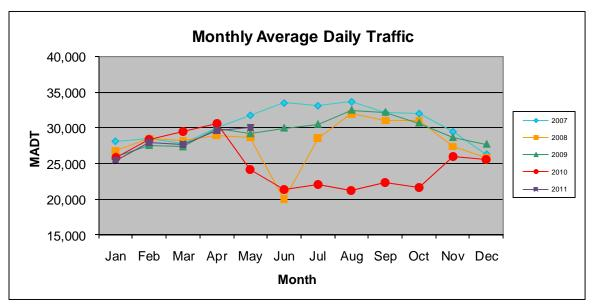
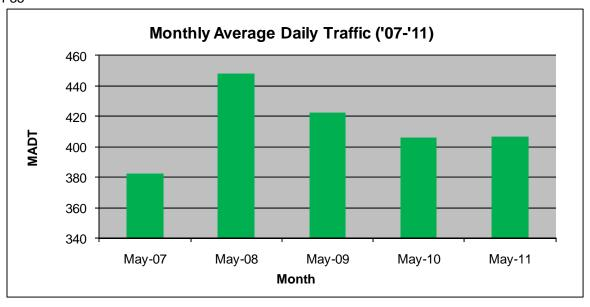
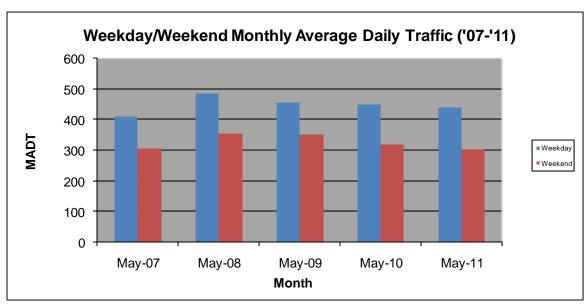
MONTHLY REPORT, STATION NO. 101 (ATR) MAY 2011

Station Measurement: VOLUME/SPEED/CLASS			
Route: I-535	Route Direction: N/S		Lanes: 4
County: St Louis	3	Closest City: Duluth	
Location: SW OF MSAS149 (GARFIELD AVE) IN DULUTH			
Ref Post: 000+00.900	True Mile: 0.8		Sequence No. 9823
Volume: 929,767		MADT: 29,992	
Weekday MADT: 33,082		Weekend MADT: 23,012	



Note: Decrease in traffic June/July 2008 due to bridge work and May to October 2010 due to construction on I-35





Note: 'Weekday' defined as Monday-Friday, 'Weekend' defined as Saturday-Sunday