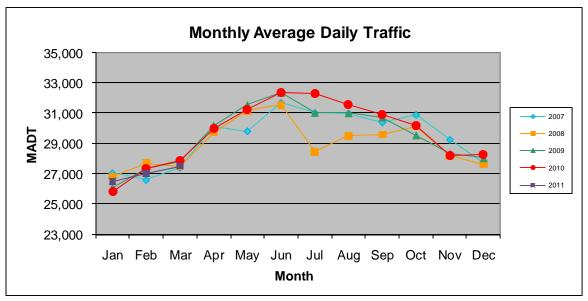
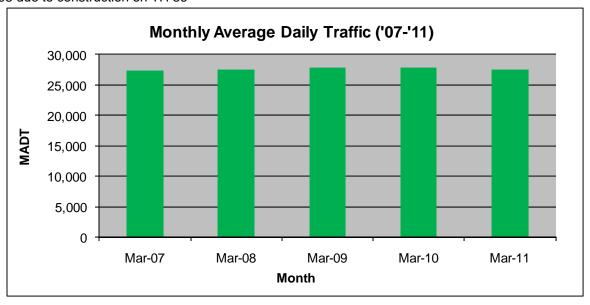
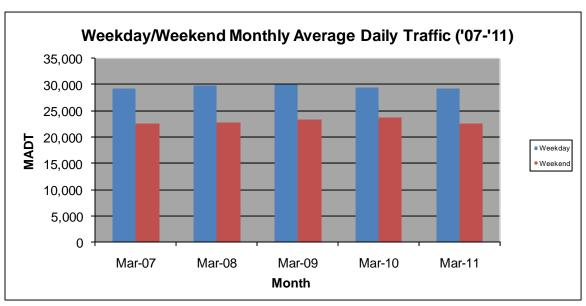
MONTHLY REPORT, STATION NO. 384 (ATR) MARCH 2011

Statio	n Measuremer	nt: VOLUME/SP	EED
Route: TH 36	Route Direction: E/W		Lanes: 4
County: Washingt	on	Closest City: Stillwater	
Location: W	OF WASHING	TON AVE IN ST	TILLWATER
Ref Post: 201+00.824	True Mile: 18.153		Sequence No. 9873
Volume: 852,265		MADT: 27,492	
Weekday MADT: 29,252		Weekend MADT: 22,498	



Note: Decrease in traffic May 2007 due to construction on CSAH 5... Decrease in traffic July to August 2008 due to construction on TH 36





Note: 'Weekday' defined as Monday-Friday, 'Weekend' defined as Saturday-Sunday