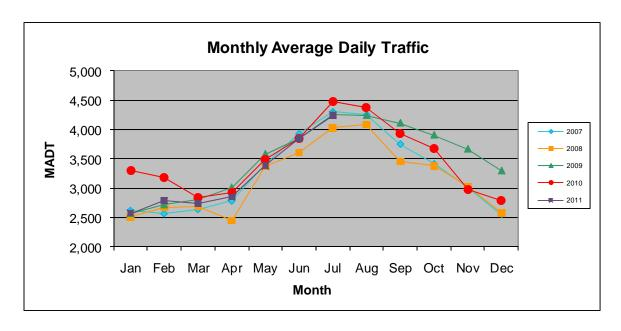
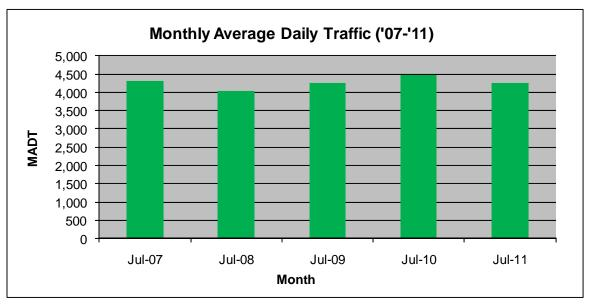
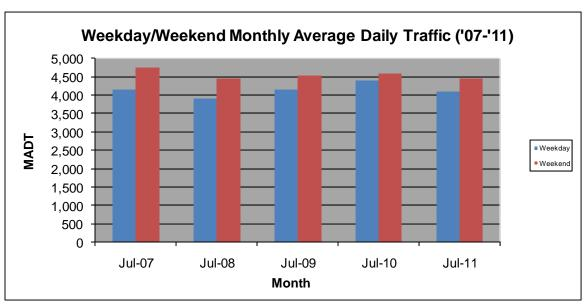
## MONTHLY REPORT, STATION NO. 219 (ATR) JULY 2011

Station M	easurement: V	OLUME/SPEE	D/CLASS
Route: TH 2	Route Direction: E/W		Lanes: 2
County: Itasca		Closest City: Warba	
Location: 1 MI NW OF TH65, SE OF WARBA			
Ref Post: 202+00.199	True Mile: 202.522		Sequence No. 6765
Volume: 131,569		MADT: 4,244	
Weekday MADT: 4,086		Weekend MADT: 4,444	







Note: 'Weekday' defined as Monday-Friday, 'Weekend' defined as Saturday-Sunday