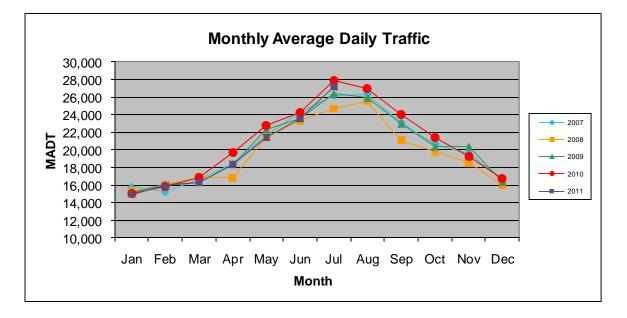
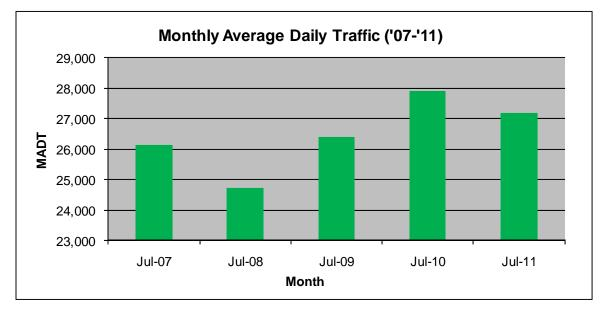
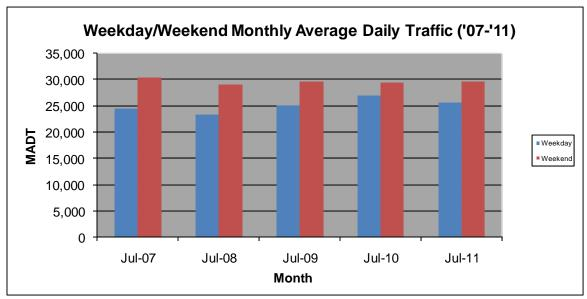
## MONTHLY REPORT, STATION NO. 187 (ATR) JULY 2011

Station Measurement: VOLUME/SPEED/CLASS				
Route: TH 10	Route Direction: N/S		Lanes: 4	
County: Benton	County: Benton		Closest City: Rice	
Location: .8 MI S OF CR40 (155TH ST NW), N OF RICE				
Ref Post: 160+00.404	True Mile: 163.637		Sequence No. 6775	
Volume: 842,453		MADT: 27,176		
Weekday MADT: 25,554		Weekend MADT: 29,586		







Note: 'Weekday' defined as Monday-Friday, 'Weekend' defined as Saturday-Sunday