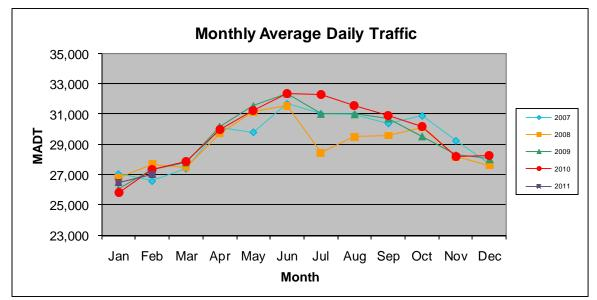
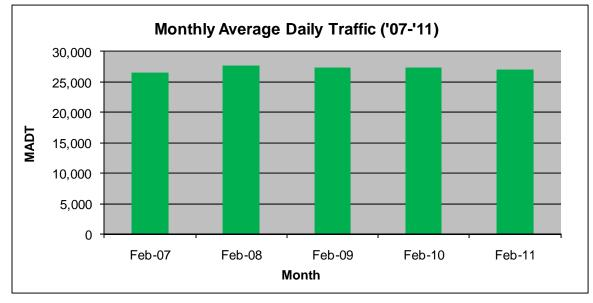
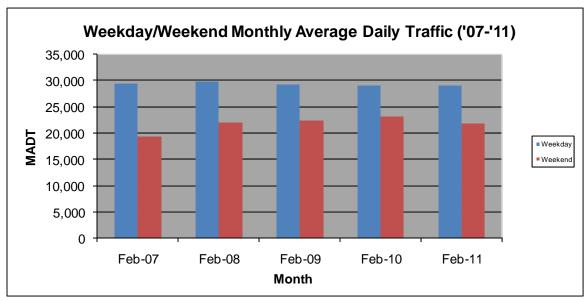
## MONTHLY REPORT, STATION NO. 384 (ATR) FEBRUARY 2011

Station Measurement: VOLUME/SPEED			
Route: TH 36	Route Direction: E/W		Lanes: 4
County: Washingt	ton	Closest City: Stillwater	
Location: W OF WASHINGTON AVE IN STILLWATER			
Ref Post: 201+00.824	True Mile: 18.153		Sequence No. 9873
Volume: 756,125		MADT: 27,004	
Weekday MADT: 29,082		Weekend MADT: 21,786	



Note: Decrease in traffic May 2007 due to construction on CSAH 5... Decrease in traffic July to August 2008 due to construction on TH 36





Note: 'Weekday' defined as Monday-Friday, 'Weekend' defined as Saturday-Sunday