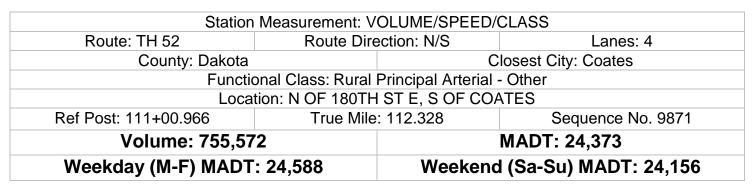
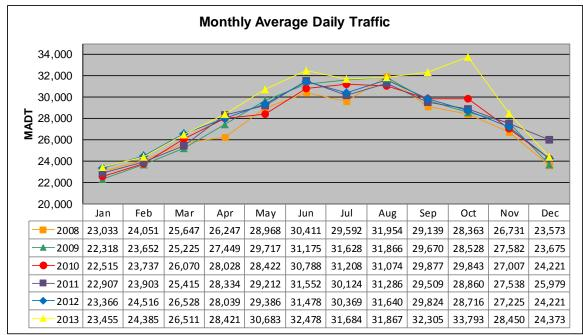
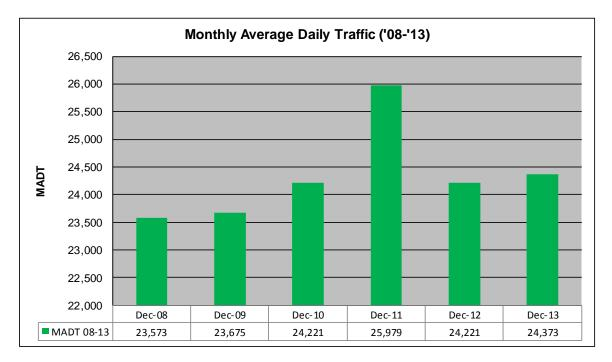
MONTHLY REPORT, STATION NO. 382 (ATR) DECEMBER 2013





Note: Increase in traffic September to November 2013 due to detour from TH 3



	Weekday (WD)/Weekend (WE) Monthly Average Daily Traffic														
		36,000													
		34,000													
		32,000													
		30,000													
	F	28,000													
	MADT	26,000													
		24,000													
		22,000													
		20,000													
		18,000	lan	Гар	Max	A 10 11	May	lum	1.1	A	Com	Oct	Nev	Daa	
		- '08 WD	Jan 23,774	Feb 24,458	Mar 26,264	Apr 26,840	May 29,218	Jun 30,534	Jul 29,966	Aug 32,030	Sep 29,192	Oct 28,232	Nov 27,680	Dec 24,782	
		- '08 WE	21,268	22,464	20,204	20,840	27,836	30,376	28,534	31,300	29,192	28,232	24,834	20,436	
		- '09 WD													
		- '09 WE	22,824	23,902	25,600	27,522	29,640	31,150	31,662	31,674	29,586	28,460	28,142	23,670	
		- '10 WD	20,764	23,026	24,998	27,348	29,436	31,784	31,006	31,580	30,340	28,258	26,674	23,892	
		- '10 WE	23,020	23,732	26,348	27,556	28,422	30,752	31,514	31,172	29,776	29,650	28,018		
			21,262	23,750	25,812	28,758	28,650	31,188	29,874	31,286	30,258	29,682	24,736		
	<u> </u>	- '11 WD	23,704	24,478	25,570	28,770	29,656	31,372	30,260	31,500	29,096	28,586	27,752	26,582	
	<u> </u>	- '11 WE	21,468	22,440	25,348	27,444	28,644	32,166	29,330	31,720	29,862	29,658	27,228	24,264	
	<u> </u>	►'12 WD	23,982	24,646	26,528	28,082	29,650	30,966	30,338	31,446	29,368	28,754	27,570	25,202	
		-'12 WE	22,338	24,406	25,948	28,086	29,032	32,136	30,712	31,768	30,740	29,360	25,812	22,390	
		- '13 WD	23 <i>,</i> 878	24,844	26,000	28,386	29,690	32,142	31,600	31,858	32,046	33,954	29,380	24,588	
		-'13 WE	22,482	23,240	26,982	28,778	33,130	33,150	32,158	31,360	33,138	33,658	25 <i>,</i> 986	24,156	

Note: 'Weekday' defined as Monday-Friday, 'Weekend' defined as Saturday-Sunday

