## **How To Identify Vehicles**

When acting as a flagger vehicles are passing your flagger station very quickly. If a vehicle fails to stop or causes other violations at you station how do you identify that car to the police? The following are some tips on identifying vehicles.


1. You can probably identify the make and model of vehicles you have owned and popular types of vehicles. The following are a list of vehicle types.



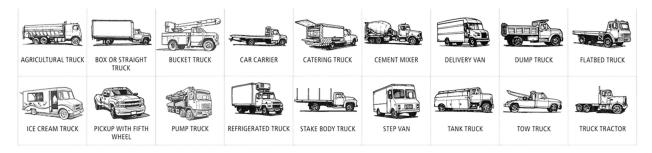
## **Commuter vehicles**



## **Non-commuter vehicles**




## **Commercial vehicles**



2. Look for the make or brand of the vehicle. Styling details (grill or headlights/taillights design) and brand logos help to identify the vehicles.



3. What other things make this car standout from other vehicles. It is great if you can get the license plate number or part of it. Unfortunately a lot of times you cannot. Remember to radio your flagging partner so they may be able to get more information on the vehicle as it passes. Also note the following in your observation.



Remember to stay safe. Getting information on the errant vehicle is a great help to police, but do not jeopardize your safety or that of the traveling public in order to do so.

